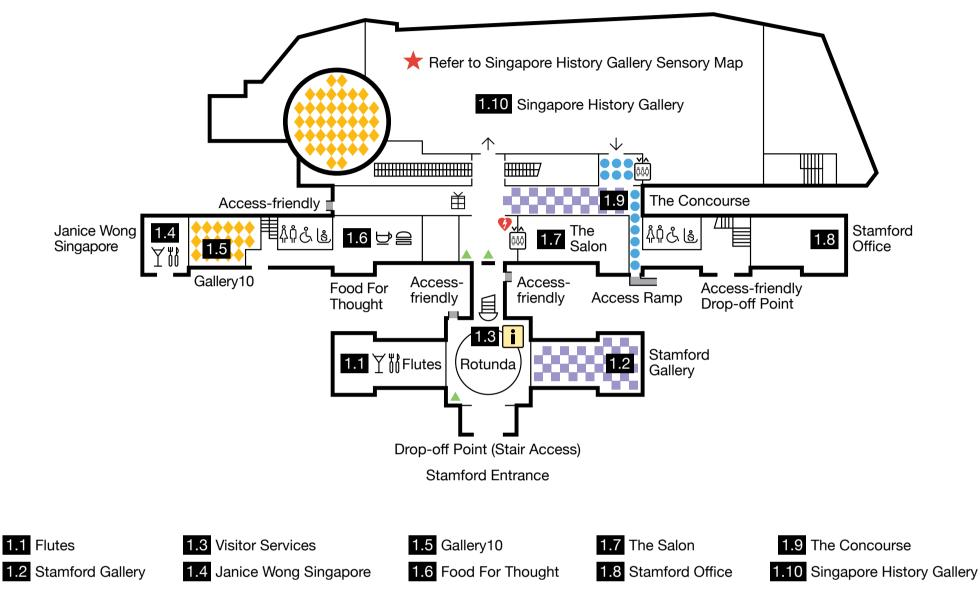
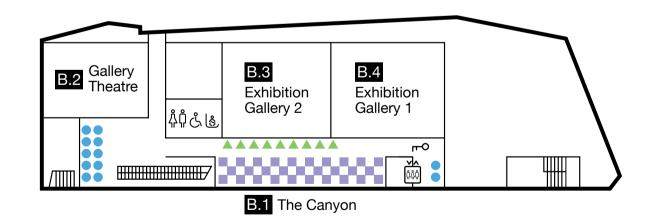
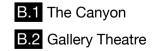


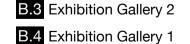
## Level 1



# **Basement Level**









#### **High Sensory Areas**

Areas with more people, multimedia, loud sounds and/ or dim lighting

#### Temporary Exhibition Spaces

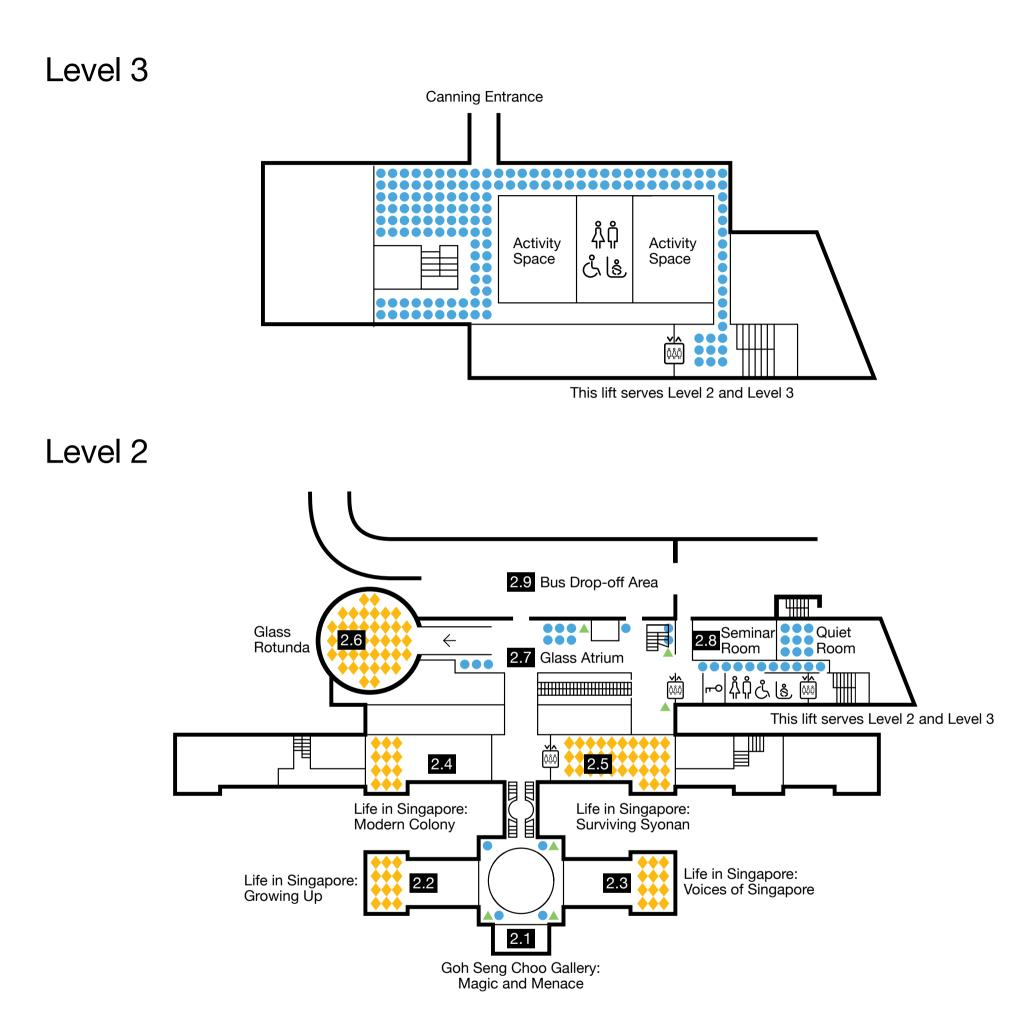
These areas are temporary gallery exhibition spaces. Please check with staff at the Visitor Services counter at Level 1 for the latest updates.



🚺 Visitor Services 🗎 Gift Shop / MUSEUM LABEL 🍸 🕅 Restaurant 🕁 🚔 Cafe 🏟 Lift Å Å Å 🖧 🦓 Restrooms 👸, Baby Changing Room 🗝 Locker 💔 AED

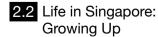
### Ν Μ S **National Museum** of Singapore

# **Sensory-friendly Map**





2.1 Goh Seng Choo Gallery: Magic and Menace



Life in Singapore: 2.3 Voices of Singapore

2.4 Life in Singapore:

Modern Colony

2.5 Life in Singapore: Surviving Syonan

2.6 Glass Rotunda



Low Sensory Areas Areas that are quieter, and well-lit with fewer people

## **High Sensory Areas**

Areas with more people, multimedia, loud sounds and/ or dim lighting

Seating Areas/ **Rest Spots** 

**۵**۵۵ Lift ဂိုဂို ငို Restrooms ి, Baby Changing Room r-O Locker